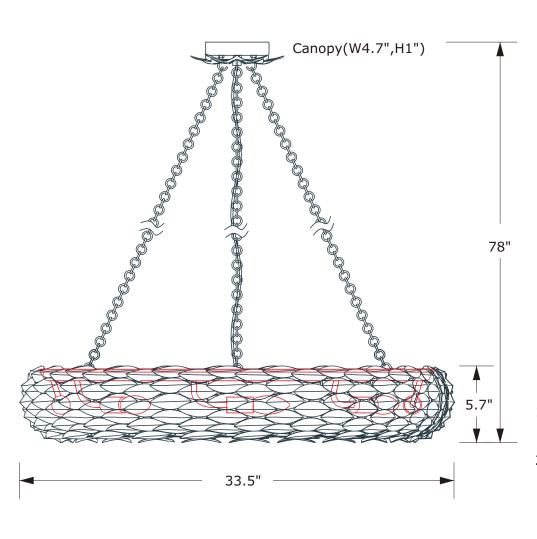
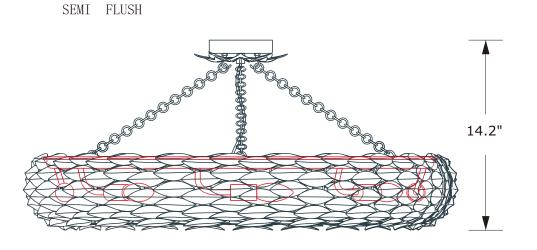





ASSEMBLY INSTRUCTION MODEL # 538-MT_CEILING







All electrical components must be installed by a licensed electrician in accordance with the National Electric Code and the appropriate local electrical codes.



You will need 8 -Candelabra Base Bulb
40 Watts Recommended 60 Watts Max.
USE LED BULBS FOR EXTENDED USE
THE FIXTURE IS DAMP RATED

How to install

- Determine the preferred hanging height and adjust the chain accordingly.
- 2. Take one hanging chain. Hang one end onto the hook under the canopy and hang the other hook inside the leaf assembly. Repeat for the other two chains.
- 3. Weave the fixture wire through one of the hanging chains and through the canopy.
- 4.Insert recommended bulb (not included).
- 5.Install the canopy onto outlet box and secure it with the ball nuts.

⚠ WARNING: This product can expose you to Lead, which is known to the State of California to cause cancer and/or birth defects or reproductive harm. For more information go to www.P65Warnings.ca.gov.





PART NUMBER MODEL # 538-MT_CEILING

